

Minicrusher



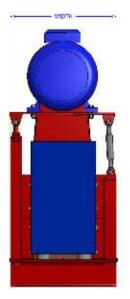
Features

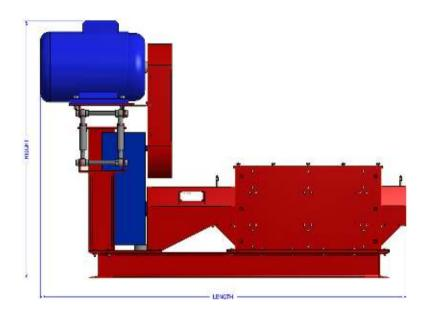
- Pre-break large pieces without preliminary cut-up.
- High-torque performance handles a broad range of feed stock
- Hardened machined teeth force material through the Minicrusher's rugged anvils with a low-speed shearing action instead of an impact or tearing action.
- The Minicrusher is designed to easily be able to remove parts for maintenance and replacing of parts.
- Shaft is completely customizeable to swap out the 25mm blades for 12mm blades.
- Pre-break large pieces without preliminary cut-up.





Minicrusher





Specifications

Crusher	Approx.					
Model	Capacity		Weight	Length (A)	Height (B)	Height (C)
	Ton/hr	kW	Kg	mm	mm	mm
Model 1	3-5	37	1500	2.251	1.700	650
Model 2	3-5	37	1700	2.112	1.700	720

Due to ongoing product improvements, data shown here is subject to change without notice. Contact Mavitec B.V. for latest specifications.



Galileistraat 32, 1704 SE Heerhugowaard, The Netherlands Tel.: +31 (0)72 574 59 88 - info@mavitec.com - www.mavitec.com

Maximize the value of your by-products!